



Ruijie XS-S1960-H Switch Series Datasheet



Highlights

- Smart web and managed at Ruijie Cloud
- PoE+ support with up to 370W power budget and up to 60W by a single port
- Delivers enhanced network security, network reliability
- Design for Durability

Overview

XS-S1960 Switch Series is the newest access switch series for SMB market. XS-S1960-H Series Switches are fixed-configuration, Gigabit Ethernet switches that provide enterprise-class access switching for branch offices, the switches are managed switches offer advanced Layer 2 and basic Layer 3 features as well as High-power PoE Technology (IEEE 802.3bt). The switches adopt new web interface and can be managed at the Ruijie Cloud platform, provides easy device onboarding, configuration, monitoring, and troubleshooting.

Product Features

Easy Network Maintenance

The XS-S1960-H Series supports abundant features such as SNMP V1/V2/V3, RMON, Syslog, and logs and configuration backup using USB for routine diagnosis and maintenance. Administrators can use a wide variety of methods for easier management and such include CLI, web management, CWMP(TR069), etc. With a friendly browser UI, administrators can do most of their job, such as performance monitoring, configuration.



Figure 1: Easy Network Maintenance

The XS-S1960-H Series fully supports Ruijie Cloud which is a cloud-based service that help user manage and control devices and networks. It can monitor the network and configure or remote control devices.

Comprehensive Security Policies

The XS-S1960-H Series effectively prevents and controls virus spread and hacker attacks with various inherent mechanisms such as anti-Dos attacks, hacker IP scanning, illegal ARP packets checking and multiple hardware ACL policies.

- Industry-leading CPU protection mechanism: The CPU Protect Policy (CPP) provides policies for protecting the CPU of a switch. In network environments, various attack packets spread, which may cause high CPU usages of the switches, affect protocol running and even difficulty in switch management. To this end, switch CPUs must be protected, that is, traffic control and priority-based processing must be performed for various incoming packets to ensure the processing capabilities of the switch CPUs.
 - CPP can effectively prevent malicious attacks in the network and provide a clean environment for legitimate protocol packets.
 - CPP is enabled by default. It provides protection during the entire operation of switches.

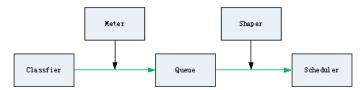


Figure 2: CPP protects the CPU by using the standard QoS DiffServ model

- IP/MAC binding: Implement flexible binding of a port or the system to the IP address and MAC address of users, strictly limiting user access on a port or in the entire system.
- DHCP snooping: Allow DHCP responses from trusted ports only; based on DHCP listening and by monitoring ARP dynamically and checking the user IP address, directly discard illegal packets inconsistent with binding entries to effectively prevents ARP frauds and source IP address frauds.
- Secure Shell and SNMPv3: Secure Shell (SSH) and Simple Network Management Protocol v3 (SNMPv3) cryptographic network protocol ensure the security of management information. Provides services such as multi-element binding, port security, time-based ACL and bandwidth rate limiting to block unauthorized users.
- NFPP: Network Foundation Protection Policy (NFPP)
 provides guards for switches. Malicious attacks are always
 found in the network environment. These attacks bring
 heavy burdens to switches, resulting in high CPU usage and
 operational troubles. These attacks are as follows:
 - Denial of Service (DoS) attacks may consume lots of memory, entries, or other resources of a switch, which will cause system service termination.
 - Massive attack traffic is directed to the CPU, occupying the entire bandwidth of the CPU. In this case, normal protocol traffic and management traffic cannot be processed by the CPU, causing protocol flapping or management failure. The forwarding in the data plane will also be affected and the entire network will become abnormal.
 - A great number of attack packets directed to the CPU consume massive CPU resources, making the CPU highly loaded and thereby influencing device management and performance.

NFPP can effectively protect the system from these attacks. Facing attacks, NFPP maintains the proper running of various system services with a low CPU load, thereby ensuring the stability of the entire network.

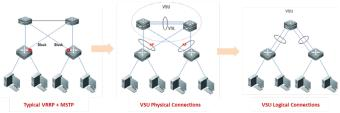
Virtual Switch Unit (VSU)

The Virtual Switch Unit technology, or VSU in short, enables interconnection of several physical devices by virtualizing them into one logical device. The logical device uses one single IP address, Telnet process, command-line interface (CLI), and enables auto version inspection and configuration. From the user perspective, the benefits are multiplied work efficiency and enhanced user experience of several devices operating at the same. And they only have to manage one device. The VSU technology also offers multiple benefits below:

- Easy management: Administrators can centrally manage all the devices at the same time. It is no longer necessary to configure and manage the switches one by one.
- Simplified typology: The VSU is regarded as one switch in the network. By connection of aggregation link and peripheral network devices, MSTP protocol is unnecessary as there is no Layer 2 loop network. All protocols operate as one switch.
- Millisecond failover: The VSU and peripheral devices are connected via the aggregation link. Upon failure event of any device or link, failover to another member link requires only 50 to 200ms.
- Exceptional scalability: The network is hot swappable, any devices leaving or joining the virtualized network cause zero impact on other devices.

VSU Technology

Simplify Network Topology & Improve Bandwidth Utilization



MSTP+VRRP : Complex configuration and maintenance, Not able to fully utilize all connections

VSU: Simple configuration, does not require VRRP and MSTP, all connections are utilized

Figure 3: Simplified Network Topology Enabled by VSU

High Reliability

The XS-S1960-H Series supports spanning tree protocols of 802.1d, 802.1w, and 802.1s to ensure rapid convergence, improves fault tolerance capabilities, ensures stable running of networks and load balancing of links, and provides redundant links.

Rapid Link Detection Protocol (RLDP): Detect the
connectivity of links and whether an optical fiber link is
normal from both ends, and supports the loop detection
function based on the port to prevent network faults caused
by loops generated by the connection of devices such as
hubs to ports.

- Ethernet Ring Protection Switching (ERPS) (G.8032):
 Implements loop blocking and link recovery on the master device. Other devices directly report link status to the master device. Without passing through other standby devices, the failover time of loop interruption and recovery is hence faster than STP. The ERSP's link failover rate can be completed within milliseconds under ideal conditions.
- Rapid Ethernet Uplink Protection Protocol (REUP):
 When Spanning Tree Protocol (STP) is disabled, the Rapid
 Ethernet Uplink Protection Protocol (REUP) can provide
 basic link redundancy through the rapid uplink protection
 function and provide faster sub second-level fault recovery
 than STP.

Design for Durability

In the corrosive gas, high humidity environment, electronic products will accelerate corrosion, reliability and lifetime will be shortened, However, deployment environments of access switch are different, there may be lack of temperature and humidity regulation and close to the source of pollution or the sea. Through the design for durability, such as conformal coating, XS-S1960-H Switch Series can operate stably in a variety of deployment environments.

The PCBA of XS-S1960-24GT4SFP-UP-H and XS-S1960-48GT4SFP-H have conformal coating with excellent insulation and protection against moisture, dust, corrosion, mildew and salt spray to enhance environmental adaptability.

New Option for High Power IP Devices

There used to be only two options available for remote power supply scenarios, namely PoE and PoE+ standards. Both XS-S1960-10GT2SFP-H and XS-S1960-24GT4SFP-UP-H can support PoE and PoE+. But PoE standard would fail to meet the needs if more than 30W power is required. Instead, electrical wiring or even high power has to be deployed. Such implementation gives an enormous burden to total investment cost, completion schedule, post-sale maintenance, as well as installation safety. XS-S1960-24GT4SFP-UP-H pushes the frontier with leading IEEE802.3bt standard, delivering 60W power output per port. It guarantees the best security, efficiency, stability and energy-saving experiences.

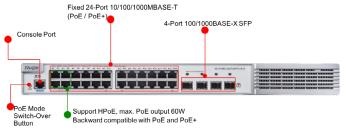


Figure 4: PoE/PoE+ Support

Technical Specifications

Model	XS-S1960-24GT4SFP-H	XS-S1960-48GT4SFP-H	XS-S1960-24GT4SFP-UP-H	XS-S1960-10GT2SFP-P-H	
Ports	24 10/100/1000BASE-T ports 4 1G SFP ports (non- combo)	48 10/100/1000BASE-T ports 4 1G SFP ports (non- combo)	24 10/100/1000BASE-T ports (PoE/PoE+) and 4 Gigabit SFP ports (non- combo) uplink, Port 1-4 for HPoE	10 10/100/1000BASE-T ports, 2 100/1000BASE-X SFP ports (non-combo), Port 1-8 support PoE/PoE+	
Fan Slots	Fanless	Fixed	Fixed	Fanless	
Management Ports	1 console port				
Switching Capacity	56Gbps	104Gbps	128Gbps	24Gbps	
Packet Forwarding Rate	42Mpps	78Mpps	42Mpps/96Mpps	18Mpps	
Port Buffer	1.5MB				
ARP Table	1,000 500				
MAC Address	Up to 16K				
Routing Entries	500 64				
IP Host Entries (IPv4/IPv6)	500 (IPv4/IPv6)				
ACL Entries	Up to 1,500 Up to 750				
ACL	Standard/Extended/Expert ACL, Extended MAC ACL, ACL 80, IPv6 ACL, ACL logging, ACL counter, ACL remark, Global ACL, ACL redirect				
QoS	802.1p/DSCP/TOS traffic classification; Multiple queue scheduling mechanisms, such as SP, WRR, DRR, SP+WFQ, SP+WRR, SP+DRR; Input port-based speed limit; Port-based traffic recognition; Each port supports 8 queue priorities				
VLAN	4K 802.1q VLANs, Port-based VLAN, MAC-based VLAN, Protocol-based VLAN, Private VLAN, Voice VLAN, QinQ, IP subnet-based VLAN, GVRP				
QinQ	Basic QinQ, Flexible QinQ, 1:1 VLAN switching				
Link Aggregation	AP, LACP, Flow balance				
Port Mirroring	Many-to-one mirroring, One-to-Many mirroring, Flow-based mirroring, Over devices mirroring, VLAN-based mirroring, VLAN-filtering mirroring, AP-port mirroring, RSPAN, ERSPAN				
Spanning Tree Protocols	IEEE802.1d STP, IEEE802.1w RSTP, Standard 802.1s MSTP, Port fast, BPDU filter, BPDU guard, TC guard, TC filter, TC protection, LOOP guard, ROOT guard				
DHCP	DHCP server, DHCP client, DHCP snooping, DHCP relay, IPv6 DHCP snooping, IPv6 DHCP client, IPv6 DHCP relay				
Multiple Spanning Tree Protocol (MSTP) Instances	64				
Maximum Aggregation Port (AP)	Up to 128				
Multicast	IGMP v1/v2 snooping, IGMP SGVL/IVGL, IGMP filter, IGMP fast leave				
EEE Format	Support IEEE 802.3az standard				
G.8032	Support				
L2 Features	MAC, EEE, ARP, VLAN, QinQ, Link aggregation, Mirroring, STP, RSTP, MSTP, Broadcast storm control, IGMP v1/v2 snooping, IGMP SGVL/IVGL, IGMP filter, IGMP fast leave, DHCP, Jumbo frame, RLDP, LLDP, REUP, G.8032 ERPS, Layer 2 protocol tunnel				
Layer 2 Protocols	IEEE802.3, IEEE802.3u, IEEE802.3z, IEEE802.3x, IEEE802.3ad, IEEE802.1p, IEEE802.1x, IEEE802.3ab, IEEE802.1Q (GVRP), IEEE802.1d, IEEE802.1w, IEEE802.1s				
Security	Binding of the IP address, MAC address, and port address; Binding of the IPv6, MAC address, and port address; Filter illegal MAC addresses; Port-based and MAC-based 802.1x; MAB; Portal and Portal 2.0 authentication; ARP-check; DAI; Restriction on the rate of ARP packets; Gateway anti-ARP spoofing; Broadcast suppression; Hierarchical management by administrators and password protection; RADIUS and TACACS+; AAA security authentication (IPv4/IPv6) in device login management; SSH and SSH V2.0; BPDU guard; IP source guard; CPP, NFPP; Port protection				
Layer 3 Features	IPv4 static routing, IPv6 static routing, RIP, RIPng, ARP proxy, Neighbor Discovery				
Layer 3 Protocols (IPv4)		Static routing, RIP, RIPng			
IPv4 Features		Ping, Traceroute			
IPv6 Features	0-64 any length mask, ICMPv6, Neighbor Discovery, Manually configure local address, Automatically create local address, IPv6 Ping, IPv6 Tracert, IPv6 extender option head				
Basic IPv6 Protocols	IPv6 addressing, Neighbor Discovery (ND), IPv6 ACL, ICMPv6, IPv6 Ping, IPv6 Tracert				
IPv6 Routing Protocols			routing, RIPng		
VSU (Virtual Switch Unit)		Support (Up to 4 stack mem		N/A	
,					



Model	XS-S1960-24GT4SFP-H	XS-S1960-48GT4SFP-H	XS-S1960-24GT4SFP-UP-H	XS-S1960-10GT2SFP-P-H	
Reliability	VSU (virtualization techn ERPS (G.8032); REUF	RAS GR for RIP ERPS (G.8032); REUP dual-link fast switching technology; RLDP (Rapid Link Detection Protocol)			
Manageability	SNMPv1/v2c/v3, CLI (Telnet/Console), RMON (1, 2, 3, 9), SSH, Syslog/Debug, RSPAN/ERSPAN, NTP/SNTP, FTP, TFTP, Web, SFLOW, support cable detection and port sleep mode				
Smart Temperature Control	Fanless		nt; Fan malfunction alerts; Fan us check	Fanless	
Other Protocols	FTP, TFTP, DNS client, DNS static				
Dimensions (W x D x H) (mm)	440 × 268 × 44.5	440 × 268 × 44.5	440×260×44	340 × 260 × 44	
Rack Height	1RU				
Weight	≤3.5kg	≤4kg	TBC	<2.5kg	
MTBF	>200K hours				
Lightning Protection	6KV				
Power Supply	AC input: Rated voltage range: 100V to 240V AC Maximum voltage range: 90V to 264V AC Frequency: 50 to 60Hz				
PoE Power Budget	N/A	N/A	370W	125W	
Power Consumption	≤24W	≤40W	≤460W	≤165W	
Temperature	Operating temperature: 0°C to 50°C				
	Storage temperature: -40°C to 70°C				
Humidity	Operating humidity: 10% to 90%RH				
Humaity	Storage humidity: 5% to 95%RH				
Operating Altitude	-500m to 5,000m				
Safety Standards	IEC 60950-1,EN60960-1				
Emission Standards	EN 300 386, EN 55022/55032, EN 61000-3-2, EN 61000-3-3, EN 55024, EN 61000-4-2, EN 61000-4-3, EN 61000-4-4, EN 61000-4-5, EN 61000-4-6, EN 61000-4-8, EN 61000-4-11 FCC Part 15, Subpart B ANSI-C63.4-2014				

Typical Application

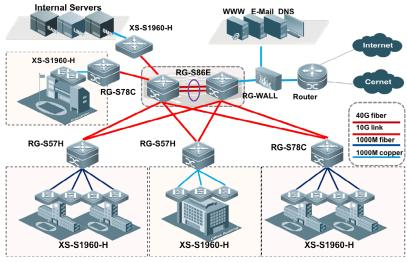


Figure 5: Network Topology Using XS-S1960-H Switch Series

This networking topology enables XS-S1960-H series to cooperate with convergence switches (eg.RG-S5750-H) in an entire building and core switches (eg.RG-S86E series) in the core area to provide gigabit services for desktops.

Ordering Information

Model	Description	
XS-S1960-24GT4SFP-H	24 10/100/1000BASE-T ports 4 1G SFP ports (non-combo)	
XS-S1960-48GT4SFP-H	48 10/100/1000BASE-T ports 4 1G SFP ports (non-combo)	
XS-S1960-24GT4SFP-UP-H	24 10/100/1000BASE-T ports (PoE/PoE+) and 4 Gigabit SFP ports (non-combo) uplink, Port 1-4 for HPoE	
XS-S1960-10GT2SFP-P-H	10 10/100/1000BASE-T Ports, 2 100/1000BASE-X SFP Ports (non-combo), Port 1-8 support PoE/PoE+	
Mini-GBIC-GT	1000BASE-GT mini GBIC Transceiver	
MINI-GBIC-SX-MM850	1000BASE-SX mini GBIC Transceiver (850nm)	
MINI-GBIC-LX-SM1310	1000BASE-LX mini GBIC Transceiver (1310nm)	
MINI-GBIC-LH40-SM1310	1000BASE-LH mini GBIC Transceiver (1310nm, 40km)	
MINI-GBIC-ZX50-SM1550	1000BASE-ZX mini GBIC Transceiver (1550nm, 50km)	
MINI-GBIC-ZX80-SM1550	1000BASE-ZX mini GBIC Transceiver (1550nm, 80km)	
MINI-GBIC-ZX100-SM1550	1000BASE-ZX mini GBIC Transceiver (1550nm, 100km)	
GE-SFP-LX20-SM1310-BIDI	1000BASE-LX, SFP Transceiver, BIDI-TX1310/RX1550, 20km, LC	
GE-SFP-LX20-SM1550-BIDI	1000BASE-LX, SFP Transceiver, BIDI-TX1550/RX1310, 20km, LC	
GE-SFP-LH40-SM1310-BIDI	1000BASE-LH, SFP Transceiver, BIDI-TX1310/RX1550, 40km, LC	
GE-SFP-LH40-SM1550-BIDI	1000BASE-LH, SFP Transceiver, BIDI-TX1550/RX1310, 40km, LC	



